5000 series **Signal Isolation**



TEMPERATURE | I.S. INTERFACES | COMMUNICATION INTERFACES | MULTIFUNCTIONAL | ISOLATION | DISPLAY

c(U) US LISTED







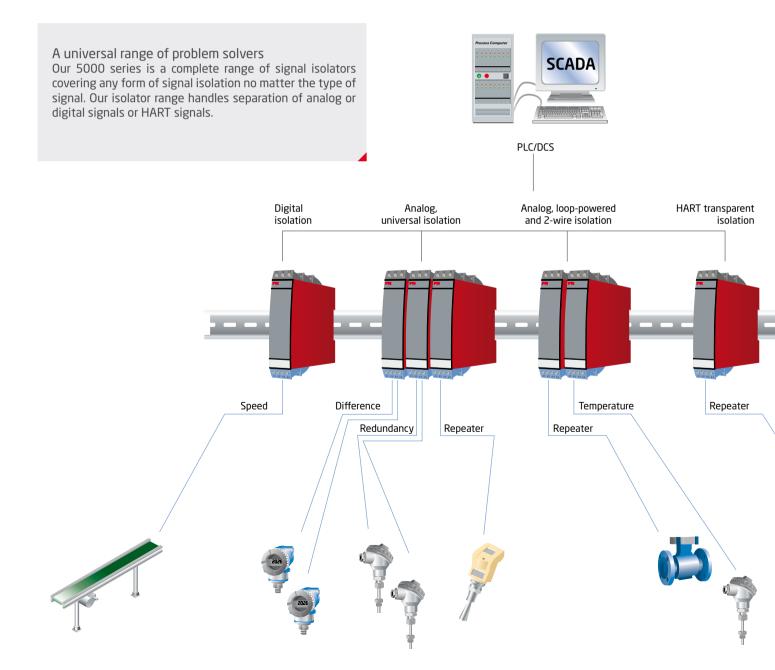
ERE C€



The Process Industry's Problem Solver

Signal conditioning involving galvanic isolation is a craft which demands careful skill and which can save you a lot of time and much inconvenience when it is done professionally. Since 1974, PR electronics has specialized in signal isolation for the process industry and today we are considered one of the leaders in this field. Our product range is uncompromising in reliability and quality and you will experience both concrete and cost-saving advantages as we offer you:

- A five-year guarantee for a reliable signal isolation minimizing the risk of operational stops and increasing productivity and efficiency.
- An active partner offering fast delivery as well as advice and service at a high level always meeting your demands.



Г

Why Signal Isolation?

Signal isolation eliminates all forms of operating disturbances, whether the signal transmission in question runs from sensors/transmitters to PLCs or to DCS systems. The most common problems are:

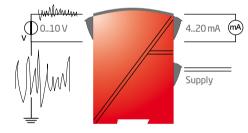
- Signal adaptation
- Ground loop elimination
- Scaling of process values
- Potential separation
- Galvanic separation
- Noise filtration

4...20 mA

Signal adaptation and scaling of process values: The incoming signal is scaled/ adapted to suit the specific application.

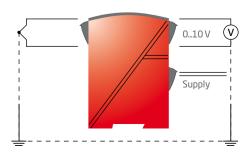
Noise filtration:

Galvanic isolation of conducted noise ensures an accurate transmission of the signal.



Electrostatic filtration: Electrostatic charges typically occur in the plastics industry. When galvanic isolation is used, PLCs and SCADA systems are protected against breakdown. 4...20 mA

Elimination of ground loops: Elimination of ground loops ensures that faulty readings do not occur.





٦


7...16 mA

Supply

Reliable Signal Conditioning with 3.75 kVAC Galvanic

It is our objective to deliver the most reliable isolators on the market and that this reliability shall hold true for all your applications - even the harshest of them, as reliability can be directly converted into cost-savings. How much does an hour's downtime in your process cost? And not least, how much inconvenience does it cause?

Operational reliability is achieved by efficiently protecting the module against outside disturbances. STREAM SHIELD is our patented technology providing the modules with a high basic accuracy and maximum protection against noise. The reliability is reflected in concrete product advantages assuring you of quality and stability - and we back that up with our five-year guarantee.





An extremely high isolation voltage allows you to protect your installation according to the requirements in the Low Voltage Directive. The majority of our isolators feature a uniquely high isolation voltage of 3.75 kVAC.




A high signal / noise ratio of typically 80-100 dB corresponding to a noise attenuation factor of 10,000-100,000.



Robust and solid connectors with gold-plated pins ensure operational reliability in even the most extreme situations.

Г

Isolation!



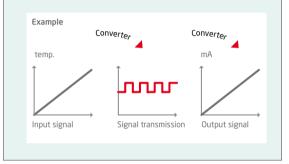


... has been developed and patented by PR electronics. This technology acts as

a shield and efficiently protects the signal against outside disturbances.

How does it work? It is simple, and yet complex. Here is the simple explanation:

A converter modulates the incoming signal to a stream of bits. Via a so-called phased-locked log-in filter the STREAM SHIELD technology protects the bits against outside disturbances, thus allowing the demodulated signal to be converted to an analog or a digital output signal with an extremely high degree of accuracy.



-1/-1/-

High immunity to conducted noise: This type of disturbance may come from frequency converters or switchmode power supplies. Our isolators are tested against 10 Vrms in the range 15 Hz-100 MHz, according to requirements from the marine industry among others.

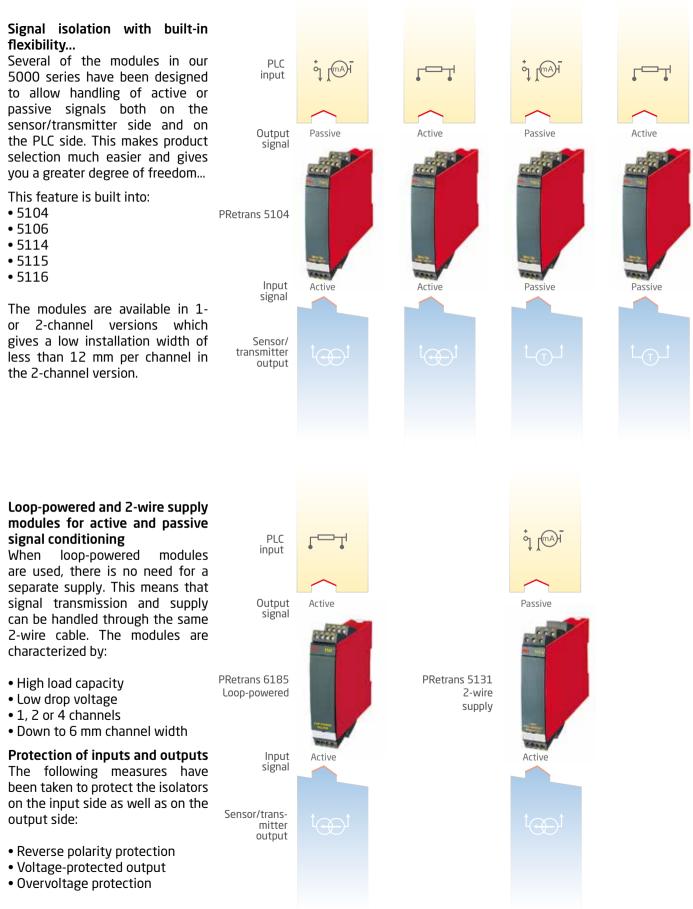


High immunity to energy-loaded transients: The disturbance comes from e.g. contactors. Our isolators are surge-tested at a test voltage of up to 2 kV differential mode and up to 4 kV common mode.



High immunity to burst noise: Efficient protection against burst noise from e.g. relays. In order to ensure a reliable operation in areas exposed to a high degree of burst noise, we test our isolators at 2.5 kV for twelve hours. We easily meet the NAMUR NE 21 A criterion prescribing 2.0 kV for one minute.

One Module for Active and Passive Signal Conditioning



Г

Easy Configuration with PReset Software

Isolators from PR electronics are easily configured to suit the specific application. The configuration is carried out by way of DIP-switches or via a standard PC and our user-friendly PReset software. All parameters can be configured from PReset within a few minutes. Quickly and simply!

Available menu functions in PReset:

- Conversion
- Inversion
- Scaling
- Linearization
- Calculation
- Process calibration
- Error detection



The Galvanic Signal Isolation Product Range

-				-				
	5104	5106	5114	5115	5116	5131	5223	6185
Analog input	\checkmark	\checkmark	\checkmark	\checkmark	\checkmark	\checkmark		\checkmark
Digital input							\checkmark	
Temperature input			\checkmark	\checkmark	\checkmark	\checkmark		
2-wire transmitter interface	\checkmark	\checkmark	\checkmark	\checkmark	\checkmark			
Inversion	\checkmark							
Scaling	\checkmark							
Custom linearization	\checkmark	\checkmark	\checkmark	\checkmark	\checkmark	\checkmark		
Galvanic isolation 3.75 kVAC	\checkmark							
HART transparent isolation		\checkmark						
NAMUR NE 21 A	\checkmark	\checkmark	\checkmark	\checkmark	\checkmark	\checkmark		
PReset programming			\checkmark	\checkmark	\checkmark	\checkmark	\checkmark	
DIP-switch programming	\checkmark							
Universal power supply	\checkmark	\checkmark	\checkmark	\checkmark	\checkmark		\checkmark	
Loop-powered								\checkmark
2-wire supply						\checkmark		
Active input / active output	\checkmark	\checkmark	\checkmark	\checkmark	\checkmark			\checkmark
Active input / passive output	\checkmark	\checkmark	\checkmark	\checkmark	\checkmark	\checkmark		
Passive input / active output	\checkmark	\checkmark	\checkmark	\checkmark	\checkmark			
Passive input / passive output	\checkmark	\checkmark	\checkmark	\checkmark	\checkmark			

Benefit today from PERFORMANCE MADE SMARTER

PR electronics is the leading technology company that specializes in making industrial process control safer, more reliable and more efficient. Since 1974 we have been dedicated to perfecting our core competence of innovating high-precision technology with low power consumption. This dedication continues to set new standards for products that communicate, monitor and connect our customers' process measurement points to their process control systems.

Our innovative, patented technologies are derived from our extensive R&D facilities and our thorough understanding of our customers' needs and processes. We are guided by principles of simplicity, focus, courage and excellence, enabling some of the world's greatest companies to achieve PERFORMANCE MADE SMARTER.